


A Section A-A 1:200

Parapet A7	PPC Corrugated Metal Roof Finish										PPC Corrugated Metal Roof Finish						
+26.730m +26.730m Roof A7 +25.325m	<b>+</b> -05	306					+28.425		'Torch on' felt Finish	t Roof		+26.730r					
Fourth Floor +22.025m	3300	3300	Apt. Type -3A A7-401	- - 	Apt. Type -2D A7-404	Hallv 45.9	Nay State m <sup>2</sup> 2210	₽ Apt. Type -2D A7-406	,  -  -	Apt. Type -2D A7-408	r [*	Apt. Type -2D A7-410	Hallway St 39.2 m <sup>2</sup> 22	Apt. Type -1A 1 m² A7-414	Apt. Type -1B ⊬ A7-415	Apt. Type -2B A7-417	
Third Floor +18.725m	3300	3000	Apt. Type -3A A7-301		Apt. Type -2D A7-304	Hallv 45.9	way Stais	Apt. Type -2D A7-306	r F	Apt. Type -2D A7-308		Apt. Type -2D A7-310	Hallway 39.2 m²	Apt. Type -1A Apt. Type -1A A7-314	Apt. Type -1B ⊢ A7-315	Apt. Type -2B A7-317	
Second Floor +15.425m	18730	3000	Apt. Type -3A A7-201	- 	Apt. Type -2D A7-204	Hallv 45.9	way m <sup>2</sup> 2210 m <sup>2</sup>	Apt. Type -2D A7-206	р 	Apt. Type -2D A7-208	P	Apt. Type -2D A7-210	Hallway 39.2 m <sup>2</sup> 22	Apt. Type -1A 1 m <sup>2</sup> A7-214	Apt. Type -1B A7-215	Apt. Type -2B A7-217	
First Floor +12.125m	3300	3000	Apt. Type -3A A7-101	, 	Apt. Type -2D A7-104	Hallv 45.9	way Stars m <sup>2</sup> 220 m <sup>2</sup>	Apt. Type -2D A7-106	, , F F	Apt. Type -2D A7-108	, r	Apt. Type -2D A7-110	Hallway St 39.2 m <sup>2</sup> 22	Apt. Type -1A Apt. Type -1A A7-114	Apt. Type -1B ⊢ A7-115	Apt. Type -2B A7-117	
Ground Floor +8.000m	4125	3825	Apt. Type -2E A7-001	Apt.	Type -1N 7-003	Bin Store 31.0 m <sup>2</sup> 22.5	e Hall	Comms 10.9 m <sup>2</sup> Switch Room 15.9 m <sup>2</sup>	Undercroft Walkway		Communal Area 161.2 m²	B	in Store Entrance Hall 22.4 m <sup>2</sup>	Bike Store G2.3 m <sup>2</sup>		Communal Area	
Parking Level +4.370m		3130				Plant 27.9 m²	Stars 16.3m <sup>2</sup>	Store 5.4 m²		P	Parking		Lobby St 22.0 m <sup>2</sup> 17.	a rs Plant 4 m² 11 39.9 m²			

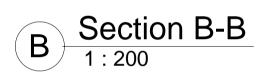


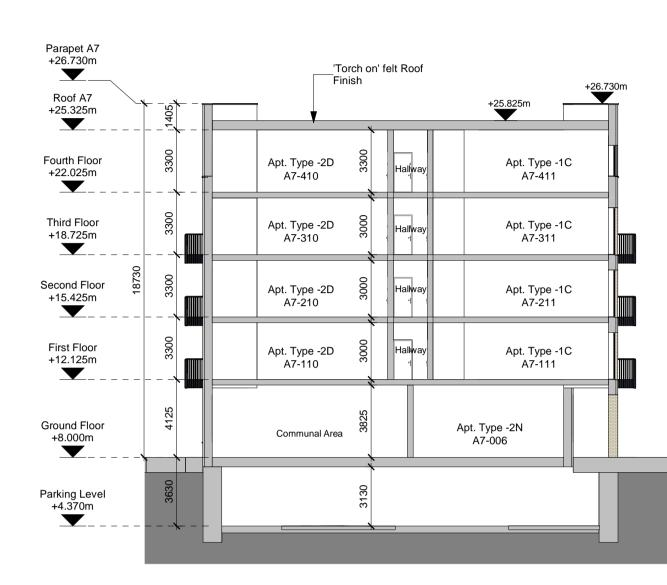




NOTE: Refer to Architect's Design
Statement for selected material & finishes on buildings.
-

**Refer to Site Layout Plan for
of Building. Drawing no.
CHD-WIL-ZZ-ZZ-DR-A-0070
CHD-WIL-ZZ-ZZ-DR-A-0071
CHD-WIL-ZZ-ZZ-DR-A-0072
CHD-WIL-ZZ-ZZ-DR-A-0073
CHD-WIL-ZZ-ZZ-DR-A-0074
CHD-WIL-ZZ-ZZ-DR-A-0075
CHD-WIL-ZZ-ZZ-DR-A-0076







St. Patrick's Place, Wellington Road, Cork	t +353 (0	)21 4555	255	info@wilsonarchitecture.ie www.wilsonarchitecture.ie			
36 Pembroke Road, Dublin 4	t +353 (0	)1 66018	66				
Residential Development at Carrigtohill Carrigtwohill, Co. Cork	Apar Secti	tment A ons	7 - Bu	uilding			
FILE NAME	STATUS	REVISION	JOB NO	DRAWN	CHECKED	SCALE @ A1	
CHD-WIL-A7-ZZ-DR-A-0475	S01	P01	2118	MT	BW	1 : 200	
© COPYRIGHT This drawing or design may not be	e reproduc	ed witho	utperr	nission			

Plan for individual orientation

© COPYRIGHT This drawing or design may not be reproduced without permission.

WILSON ARCHITECTURE

omm **w** 

NOTE: - DO NOT SCALE. USE FIGURED DIMENSIONS ONLY - THIS DRAWING IS TO BE READ IN CONJUNCTION WITH ALL RELEVANT SPECIFICATIONS AND DRAWINGS. - ALL DIMENSIONS TO BE CHECKED ON SITE.

 REV.
 DATE
 DESCRIPTION

 P01
 06.06.22
 Issue for SHD Stage 3 Submission

\_\_\_\_\_ \_\_\_\_\_ \_\_\_\_\_

\_\_\_\_\_ 

- IN THE EVENT OF ANY DISCREPANCIES BETWEEN DRAWINGS THE CONTRACTOR IS TO INFORM THE ARCHITECT IMMEDIATELY

